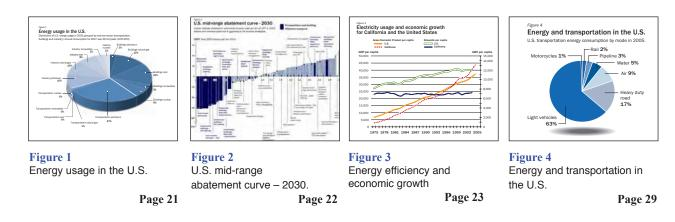

GRAPHIC GALLERY





Page 30

U.S. miles per gallon

Figure 6 U.S. fuel economy vs. fuel

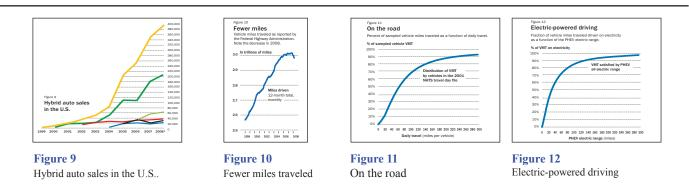
efficiency

Figure 7 Vehicle weight and acceleration

Page 31

Possible technology advances may help

Page 32



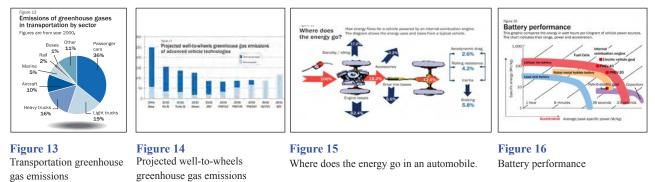
Page 32

Page 29

Page 34

Page 36

Page 37

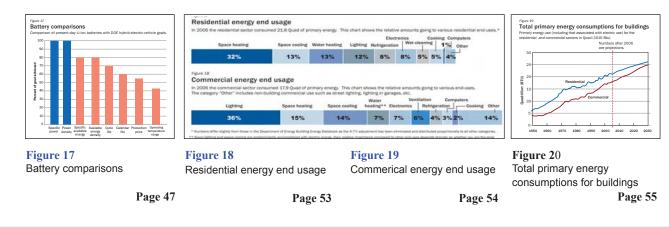


Page 43

Page 44

Page 44

GRAPHIC GALLERY



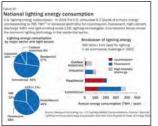


Figure 21 National lighting energy consumption.

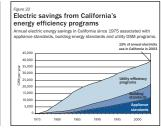
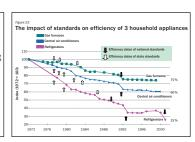


Figure 22 Electric savings from Calif.'s energy efficiency programs Page 68



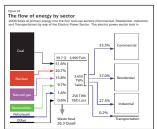


Figure 23

The impact of standards on efficiency of 3 household appliances

Figure 24

The flow of energy by sector

Page 69

Page 74

